# Information Security Systems Design Using SIEM, SOAR and Honeypot

# Muhammad Hafiz<sup>1</sup>, Benfano Soewito<sup>2</sup>

<sup>1,2</sup> Computer Science Department Binus Graduate Program – Master of Computer Science Universitas Bina Nusantara e-mail: muhammad.hafiz003@binus.ac.id<sup>1</sup>, bsoewito@binus.edu<sup>2</sup>

### Abstrak

Informasi merupakan aset yang sangat berharga bagi suatu organisasi atau perusahaan karena merupakan salah satu sumber daya strategis dalam meningkatkan nilai bisnis. Oleh karena itu, perlindungan informasi (information security) merupakan hal mutlak yang harus diperhatikan secara serius oleh seluruh jajaran dalam suatu organisasi, mulai dari tingkat manajemen puncak dan seluruh karyawan di setiap levelnya. XYZ memiliki ancaman serangan siber dari peretas yang berusaha mengakses dan memiliki aset penting dan rahasia. Untuk melindungi aset tersebut, diperlukan sistem keamanan yang dapat melindungi dari berbagai cara atau teknik serangan dari pihak yang tidak bertanggung jawab. Dibutuhkan sistem keamanan informasi berlapis untuk dapat mendeteksi dan merespon serangan siber yang terjadi secara otomatis. Security Information and Event Management (SIEM) adalah alat untuk sentralisasi log, korelasi, pelaporan, dan peringatan. Security Orchestration, Automation and Response (SOAR) adalah teknologi yang dapat merespons insiden serangan siber secara otomatis. Selain itu, dibutuhkan juga sistem yang menyerupai sistem aslinya untuk menjaga jika seorang penyerang atau hacker dapat melewati security perimeter atau Firewall, sistem ini disebut Honeypot. Hasil pengujian setelah penerapan SIEM, SOAR dan Honeypot pada PT XYZ merupakan sistem yang dapat memantau serangan siber yang muncul secara real-time, merespon secara otomatis sehingga keamanan informasi dapat terlindungi secara optimal.

#### Kata kunci: Security Information and Event Management; Security Orchestration Automation and Response; Honeypot; Keamanan Cyber; Keamanan Informasi

### Abstract

Information is an unbelievably valuable asset for an organization or company because it is one of the strategic resources in increasing business value. Therefore, the protection of information (information security) is an absolute must be considered seriously by all ranks in an organization, starting from the top management level and all employees at every level. PT. XYZ has a cyberattack threat from hackers who seek to access and possess important and confidential assets. To protect these assets, a security system is needed that can protect against many ways or techniques of attack from irresponsible parties. It takes a layered information security system to be able to detect and respond to cyberattacks that occur automatically. Security Information and Event Management (SIEM) is a tool for centralization of logs, correlate, reporting and alerting. Security Orchestration, Automation and Response (SOAR) is a technology that can respond to cyberattack incidents automatically. Furthermore, it also takes a system that resembles the original system to guard if an attacker or hacker can pass through the security perimeter or Firewall, this system is called Honeypot. Test results after the application of SIEM, SOAR and Honeypot on PT. XYZ is a system that can monitor cyberattacks that appear in real-time, responding automatically so that information security can be protected optimally.

#### **Keywords:** Security Information and Event Management; Security Orchestration Automation and Response; Honeypot; Cyber Security; Information Security

#### INTRODUCTION

Information security has three aspects, namely process, people, and technology. Information security is an asset for organizations that when implemented properly will provide convenience to improve competence while increasing the possibility for the successfulness of work activities and business processes conducted. To ensure that the organization's business processes are in accordance with the principles of useful information security, it is necessary to implement information security processes using methodology based on standard best practices that are commonly used and applicable internationally.

The National Cyber and Crypto Agency (BSSN) has published Honeynet Project Annual Report in 2018, on that report there were 12,895,554 cyber attacks that entered Indonesia [1]. Meanwhile, next year in 2019, there were 98,243,896 total cyber attacks detected into Indonesia [2].



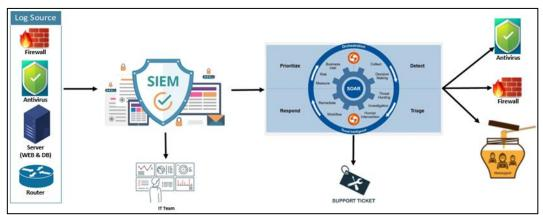
Figure 1 Recapitulation of cyber attacks 2018 Source : [1]



Figure 2 Recapitulation of Cyber Attacks 2019 Source: [2]

#### METHODE

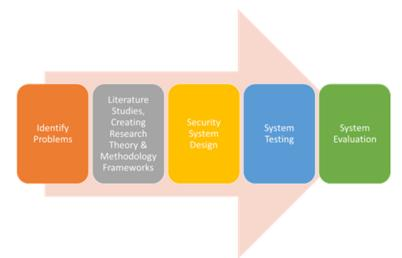
In this paper, the method used by the authors in figure 3 is to combine three security systems that have complementary functions, namely Security Information and Event Management (SIEM) is used to detect anomaly activity and also as a place to centralize logs. Furthermore, Security Orchestration, Automation and Response (SOAR) is a technology that can automate and organize tasks, processes, policy execution, and reporting. Furthermore, a system that resembles the original system to guard if an attacker or hacker can bypass the security perimeter or Firewall, this system is called Honeypot is implemented at a general insurance company. This paper obtaining data sources from literature studies. The literature study used is obtained from previous research, scientific journals, books, and e-books. In conducting research, it must be able to describe the interrelationship of each stage or process so that activities in research become more focused, directed, and systematic therefore the author in the design activities of this security system adopts the Network Development Life Cycle (NDLC) in figure 4. According to [3] Network Development Life Cycle (NDLC) is a method used to develop or design computer network systems and allows monitoring of systems that are being designed or developed in order to be known for performance.



**Figure 3 Proposed Information Security System** 



Figure 4 Network Development Life Cycle Method



# Figure 5 Research Framework

### Stages of Research

In making this thesis, the author will add a layer to the existing security system PT XYZ. The research steps to be conducted are divided into five steps, namely problem identification, literature study, making a theoretical framework & research methodology, Security System Design, System Testing and System Evaluation in figure 5.

1. Identify Problems

At this stage, identification of the problems that often arise in the company is conducted. This is done by holding meetings and interviews with the IT division of the company, with the hope that the author can obtain data related to problems faced by the company and the data needed in designing the security system.

2. Literature Studies, Creating Research Theory & Methodology Frameworks

In the next step the author conducts a literature study or exploration of the theory relevant to the problems faced by other companies. Literature studies are conducted to understand the theory as well as related information to solve problems derived from the research that has been conducted.

3. Security System Design

The next stage is the design that will be made or proposed by the author based on the problems that exist in the company and input from the IT division so that the design of the security system made is right on target, as well as documents containing data obtained from the previous stage.

4. System Testing

At this stage, testing is conducted at the same time with monitoring, to find out whether the design is in accordance with what is expected by the company. In addition, testing was conducted, how effective the SIEM, SOAR and Honeypot methods are for the automation of securing systems and data from cyberattacks.

5. System Evaluation

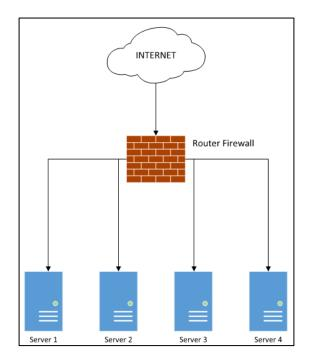
At this stage, the author makes an evaluation plan for the design of the security system that has been built. By using several tools such as Low Orbit Ion Cannon (LOIC) to perform DoS which can interfere with services (services) on existing operating systems in the company because it targets resources (CPU and Memory) and utilizes tools found in the Kali Linux operating system, such as SQL Map (SQL Injection), Nikto or Nmap (Scanning port). Simulations were conducted twice, namely before and after implementing a security system using SIEM, SOAR and Honeypot. The following table serves as a reference to evaluate the system to be conducted by the author.

irity Sy	stem Testin	g Evaluati	on Results
	Type of Atta	ck	Information
Dee	Port	SQL	momation
D03	Scanning	Injection	
		Type of Atta	1065

# ...

### **RESULTS AND DISCUSION**

It is explained that the topology of the attack flow conducted by hackers goes directly to the destination server. After implementing the proposed security system, attacks that go directly to the server system will be reduced because the attack will be detected by SIEM that gets logs or events from the firewall which then provides notifications to the administrator containing the hacker's IP address, destination IP and the type of attack used. SIEM forwards to SOAR to process to the next stage such as blocking from antivirus or forward network traffic to Honeypot server



### Figure 6 Topology before implementation security system

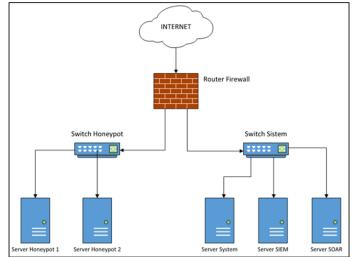


Figure 7 Topology after implementation security system

# **RESULTS BEFORE SECURITY SYSTEM IMPLEMENTATION**

Before assessing the simulation of cyberattacks to the system, the authors checked the server to be able to compare the results when simulating the attack.

					Tas	k Manage	er		-	•
File	Optio	ons View								
Proce	esses	Performance	Users	Details	Services					
0	CPU 2% 2	J 2.20 GHz		2	CPU	0.51.05	Xeon(R) (	CPU E5-4667 v4	@ 2.2	
0		mory 5.0 GB (40%)		ß	% Utilizatio	n				1009
0		ernet Kbps R: 0 Kbps								
					60 seconds	nn			~	
					Utilization	Speed		Maximum speed:	2.20 0	GHz
					2%	and and and	GHz	Sockets:	2	
					Processes		Handles	Virtual processors: Virtual machine:	2 Yes	
					71 Up time	908			N/A	
					5:04:57	:48				

Figure 8 Server condition before simulated cyberattacks

Figure 8 represents the normal state of the server when it is operational. It can be seen from the CPU, Memory and Ethernet showing conditions that are running normally. Furthermore, the author conducted a test with a simulation of a DoS attack directly on the targeted server to see the conditions when the attack occurred.

🖳 Low Orbit Ion Cannon   When har	poons, air strike	s and nukes fails	;   v. 1.0.8.0					– 🗆 X	
Low Orbit Ion Cannon	1. Select your target   URL Lock on   P Lock on					on	Ready?Stop floor	ding	
TON CANNON	- Selected target								
	3. Attack optic Timeout 9001	ins	HTTP Subsi	te		тс	P / UDP message helio		
	80 Port	TCP - Method	10 Threads	Wait for reply	Į—	<= faste	r Speed slower=>		
Praetox.com	Attack status	Conn	ecting	Requesting	Downloading	Downloaded	Requested	Failed	
and the second							5078823		

Figure 9 Simulated DoS attacks directly to the target server

In figure 9, the simulation of a DoS attack was conducted by the author using the Low Orbit Ion Cannon (LOIC) tool by targeting the company's server. Where this is extremely dangerous because it can interfere with the availability of services in the system used so that it has an impact on operations and losses that can be experienced by the company.

12	Tasl	( Manage	r		_ 🗆 X
File Options View					
Processes Performance Users Details	Services				
CPU 92% 2.20 GHz	CPU % Utilization		Xeon(R) C	PU E5-4667 v4	@ 2.20GHz
Memory 2.3/6.0 GB (38%)	% Othization	ſ	~~~	~~~~~	100%
C Ethernet S: 11.0 Mbps R: 282 Mbps	60 seconds				
	Utilization 92% Processes	Speed 2.20 C Threads	Handles	Maximum speed: Sockets: Virtual processors: Virtual machine:	2.20 GHz 2 2 Yes
	70 <sup>Up time</sup> 5:03:54		36226	L1 cache:	N/A
Fewer <u>d</u> etails S Open Resource I	Monitor				

Figure 10 Server status when DoS attack simulation running

In figure 10, you can see an increase in CPU usage during a DoS attack. This happens because there is no security system in place to detect, respond and trick hackers. So that the server becomes an easy target that can be used by hackers to interfere with services on the company's systems.

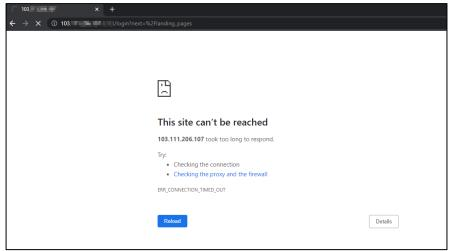


Figure 11 System condition when a cyberattack occurs

When a DoS attack occurs, the company's system cannot work normally because it is affected by the DoS attack. This can be detrimental to the company because it could be that the system being attacked is the main system of the company.



Figure 12 Attack simulation using Port Scanning

In the figure 12 can be seen, the author simulated port scanning using the Nikto tool where the tool can be directly used on the Kali Linux operating system. This can inform hackers because the result of this attack is in the form of a port or service active on the system, which can lead the hacker to conduct a follow-up attack to obtain other information.

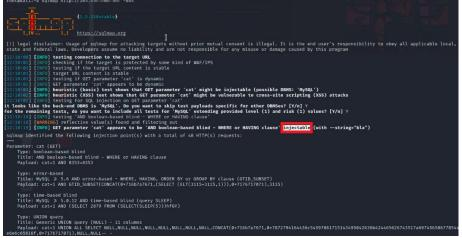


Figure 13 SQL Injection Attack Simulation

In this test, the author launched a SQL Injection attack using the SQL Map tool where the tool can be directly used on the Kali Linux operating system. The effect of this attack is that hackers can enter the system without having to use a username and password, and then can modify the data stored in the Database which results in invalidated existing data.

#### **Results After Implementation Of Siem, Soar And Honeypot Security Systems**

This stage describes when an attack goes to a server that previously hackers could go directly to the target server, after the implementation of the attack can be detected by the SIEM by informing the source of the hacker's IP, the destination IP, and the activity or type of attack used in the process.

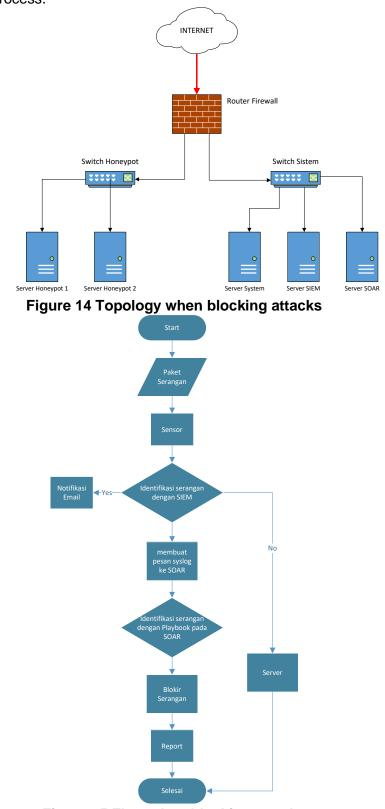




Figure 14 is the topology when an attack block occurs and figure 15 is an attack blocking flow conducted by a firewall device where in this process the SIEM receives logs and correlates them from the sensors contained in the firewall. Monitoring is conducted on every incoming (inbound) and outbound package. If an incoming attack is detected, the SIEM will provide an email notification and forward the logs to SOAR in order to order the firewall to block attempted attacks that enter the company.

🛃 Low Orbit Ion Cannon   When harp	oons, air strikes	and nukes fails   v. 1.0.8.0					- 🗆 ×
Low Orbit Ion Cannon	URL IP 103	target		Loc		stop floor	ding
	- Selected targe	103	3.				
	3. Attack option Timeout 9001	is ————————————————————————————————————	le			IDP message boo. Desudesudesu~	
	80 Port	TCP - 10 Method Threads	Wait for reply	Į—	<= faster	Speed slower=>	
Praetox.com	Attack status -	Connecting	Requesting	Downloading	Downloaded	Requested	Failed
						18114521	

Figure 16 DoS simulation when autoblock is applied

Figure 16 proves that when the security system has been implemented, the attack process can be detected and blocked automatically.

root@kali:~# nikto -h 103. - Nikto v2.1.6
+ No web server found on 103.
+ 0 host(s) tested

Fiigure 17 port scanning simulation when autoblock is applied

Figure 17 proves that the simulation to detect the active port on the target system was unsuccessful because it had been detected by the security system implemented so that hackers could not have information from the targeted system to be hacked.



Figure 18 SQL Injection simulation when autoblock is applied

From the attempted simulation of the attack using SQL *Injection* in figure 18, it can be found that the system has been protected by WAF / IPS. This happens because the security implementation has detected and responded to incoming attacks. So that attacks from hackers do not reach the intended server.

Offenses	Search ¥	Save Crite	ria Actions 🔻 📇 Prin	it 💿 Incident Overview 🔰 Send to Resilient Systems							Last Refresh: 0	0.00:10 🔢 🗗 🕜
My Offenses All Offenses By Category		earch Para Hidden Offe		All Offenses , Exclude Closed Offenses (Clear Filter)	View Offenses:	Select An O	ption:	J				
By Source IP	9	Id	Domain	Description			Offens	e Type	Offense Source	Magnitu	de Source IPs	Destination
By Destination IP		273	Default Domain	DoS Events Detected from Darknet preceded by Potential	DDoS Against Sing	le Host (ICMF	) Source IP	100	and the second s	- lai	100,000,000	103. === i N
	191	272	of Si	DMZ host port scan detected by foreign host containing H		ort 9	Destination		ults de	tecte	Multiple (2,960)	
	19 L			mulated DoS a		Event Count			ults de	tecte		Destina
Figure		og	of Sil		nd Po	Event Count	Sca	n res	ults de Source IP	Source	ed by	SIEN Destine Port
	- This indicat	.og	of Sil	mulated DoS a	nd Pc	Event Count	Sca Time	n res Low Level Category	source IP	Source Port	ed by	Destina Port 80
Figure	- This indical - This indical	.OG es an atte es an atte	of Sil	mulated DoS an SQL-Injection vulnerability through HTTP reques	Log Source V S FW DC S FW DC	Event Count 1	Scal	Low Level Category	source IP	Source Port 58754	Destination IP	Destine Port 80 443
TTP.URI.SQL Injection TTP.URI.SQL Injection TTP.URI.SQL Injection	- This indical - This indical - This indical	.OG es an atte es an atte es an atte	of Sil Event Name mpt to exploit a S mpt to exploit a S mpt to exploit a S	Mulated DoS at SQL-injection vulnerability through HTTP reques SQL-injection vulnerability through HTTP reques	Log Source V S FW DC S FW DC S FW DC	Event Count 1 1	<b>Sca</b> Time Feb 27, Feb 27,	Low Level Category SQL Injection SQL Injection	source IP	Source Port 58754 20490	Destination IP	SIEN Port 80 443 443
TTP.URI.SQLInjection TTP.URI.SQLInjection TTP.URI.SQLInjection TTP.URI.SQLInjection	- This indical - This indical - This indical - This indical	es an atte es an atte es an atte es an atte	event Name mpt to exploit a s mpt to exploit a s mpt to exploit a s mpt to exploit a s	mulated DoS al SOL-injection vulnerability through HTTP reques SOL-injection vulnerability through HTTP reques SOL-injection vulnerability through HTTP reques	Log Source V S FW DC S FW DC S FW DC S FW DC S FW DC	Event Count 1 1 1 1 1	<b>Sca</b> Time Feb 27, Feb 27, Feb 27,	Category SQL Injection SQL Injection SQL Injection SQL Injection SQL Injection	<b>Source IP</b>	Source Port 58754 20490 12236	Destination IP 103. 103. 103.	Destine Port   80   443   443   80   443

Figure 20 Log SQL Injection detected by SIEM

In figures 19 and 20 the attacks conducted by hackers were detected by siem, the information obtained was the type of attack, the hacker's IP, the destination IP, the destination port. Then the information is forwarded to SOAR to order the firewall to block the attack. So that the server or system targeted by the hacker does not experience interference as before.

_			
s Services			
	Intel(R) Xeon(R) (	CPU E5-4667 v4	
% Utilization			100%
60 seconds			0
		Maximum speed:	2.20 GHz
3%	2.20 GHz		2
Processes T	Threads Handles	Virtual machine:	Yes
70 8	867 36448	L1 cache:	N/A
Up time 5:04:08:1	9		
	% Utilization 60 seconds Utilization 3% Processes 70 Up time	CPU Intel(R) Xeon(R) ( % Utilization 60 seconds Utilization Speed 3% 2.20 GHz Processes Threads Handles 70 867 36448	CPU Intel(R) Xeon(R) CPU E5-4667 v4 % Utilization 60 seconds Utilization Speed 3% 2.20 GHz Virtual processors: Processes Threads Handles Virtual machine: 70 867 36448 L1 cache:

Figure 21 Server conditions when an attack is blocked by a firewall

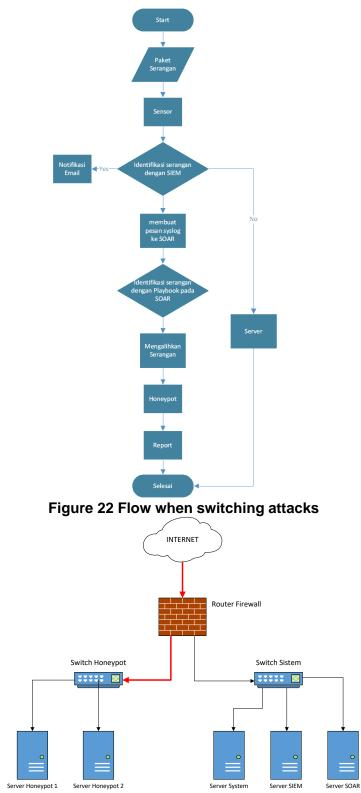


Figure 23 Topologies when redirecting attacks

Figure 22 is the blocking flow of the attack and figure 23 is the topology when the attack redirect occurs that the SIEM performs in this process is to receive *logs* and correlate them from the received sensors. Monitoring is conducted on every incoming (*inbound*) and outbound package. Then if an incoming attack is detected, the SIEM will provide an email notification and forward the *logs* to SOAR so that it can order the *firewall* to divert to a *honeypot* server

that has been prepared as a fake server to learn and trick hackers from attempted attacks that enter the company.

💀 Low Orbit Ion Cannon   When har	poons, air strikes	and nukes fails	v. 1.0.8.0					- 🗆 X
	1. Select your	target					2. Ready?	
Low Orbit	URL IP 103				Lock o		Stop floo	ding
Ion Cannon	IP 103				LOCK			
	Selected targe							
			101					
a a a a a a a a a a a a a a a a a a a		1	103	5.				
	-3. Attack optio							
and State	Timeout	115	HTTP Subsit	e			CP / UDP message	
	9001					A cat is	fine too. Desudesudesu~	
	80	тср 🗸	10	Wait for reply				
	Port	Method	Threads			<= fas	ter Speed slower=>	
The second								
	Attack status							
Praetox.com	ldle	Conne	ecting	Requesting	Downloading	Downloaded	d Requested	Failed
							36726950	

Figure 24 DoS simulation when automatic redirection is applied

The DoS simulation performed in figure 24 is still running because a security system has been implemented to divert the chain from hackers, this will not make hackers feel suspicious because it is considered that the attack remains connected to the destination system.

+ Target IP: + Target Hostname: + Target Port: + Start Time:	103. 103. 80 2022-03-19 11:51:46 (GMT7)	
+ The X-XSS-Protect: + The X-Content-Type + No CGI Directories + Apache/2.4.29 appe	ing X-Frame-Options header is not present. on header is not defined. This header can hint to -Options header is not set. This could allow the found (use '-C all' to force check all possible	(4.37). Apache 2.2.34 is the EOL for the 2.x branch.

When the attacker conducts an attack attempt on a company that has implemented SIEM, SOAR and Honeypot security systems. The attack can be detected so that the attack conducted by hackers can be redirected to a fake server (Honeypot) can be seen with the type of server currently using ubuntu where the original server or system uses the *Windows* operating system (figure 8) so that the server is not affected by the attack. The redirects made will not make hackers immediately aware of this because the attack process is still ongoing.

	Date	Sensor	Country	Src IP	Dst port	Protocol	Honeypot
1	2022-02-27 11:59:13	honeypot		91.214.64.187	443	httpd	dionaea
2	2022-02-27 11:59:07	honeypot		91.214.64.187	22	ssh	cowrie
3	2022-02-27 11:59:07	honeypot		91.214.64.187	445	smbd	dionaea
4	2022-02-27 11:59:07	honeypot		91.214.64.187	21	ftpd	dionaea
5	2022-02-27 11:59:05	honeypot	-	162.142.125.82	12260	рсар	dionaea
6	2022-02-27 11:59:04	honeypot		91.214.64.187	110	рсар	dionaea
7	2022-02-27 11:59:04	honeypot		91.214.64.187	143	рсар	dionaea
8	2022-02-27 11:58:51	honeypot	ж	178.79.188.46	443	httpd	dionaea

Figure 4. 1 Logs on the Honeypot

The log of the attack conducted is caught by the honeypot, the information that can be obtained, namely, the IP used, the country that conducted the attack and the port or service that is trying to be utilized.

# CONCLUSION

Based on the analysis of the Implementation of Cyber Security Systems using SIEM, SOAR and Honeypot on PT. XYZ can conclude as follows:

\_

- Cyber security systems are designed using dual security systems, between (SIEM) and Honeypot, to effectively secure critical assets from companies. Successfully designed by utilizing devices owned by the company to be able to protect the system and data on PT. XYZ.
- 2. Based on the results of testing cyber security systems using SIEM, SOAR and Honeypot have reliability and capabilities in maintaining cyber security. Proven security systems can cope with attacks on testing by using Sql Injection, DOS, and Port Scanning.

Table 2	Security Sys	tem Testing Ev	valuation Res	sults
Attack Simulation Conditions	DoS	Type of Attack Port Scanning	SQL Injection	Information
Before the implementation of SIEM, SOAR and Honeypot	Succeed	Succeed	Succeed	Attacks from attackers can directly attack the destination server.
After the implementation of SIEM, SOAR and Honeypot	Fail	Fail	Fail	Attacks from Attackers can be detected by SIEM and can be blocked and redirected to Honeypot.

Based on the test results of the implementation of the security system using Security Information Event Management (SIEM), Security Orchestration, Automation and Response (SOAR) and Honeypot at PT XYZ. It can be concluded that the system can monitor in real time and can detect, respond automatically and redirect attacks to fake servers prepared to trick hackers. From the simulation of the three techniques such as DoS, Port Scanning and SQL Injection can effectively secure assets such as data and systems in the company.

### REFERENCES

- Amarullah, I., & Kurniawan, M. T. (2017, Agustus). Perancangan Jaringan Multi-Protocol Label Switching Menggunakan Metode NDLC Untuk Layanan File Transfer Protocol Dan Web Service Universitas Telkom. e-Proceeding of Engineering, 4(2), 3099-3106. Retrieved 2021, from <u>https://openlibrarypublications.telkomuniversity.ac.id/index.php/engineering/article/vie</u> w/1302/1244
- Granadillo, G. G., El-Barbori, M., & Debar, H. (2016, November 21-23). New types of Alert Correlation for Security Information and Event Management Systems. 2016 8th IFIP International Conference on New Technologies, Mobility and Security (NTMS), 1-7. doi:10.1109/NTMS.2016.
- IBM. (n.d.). topics:siem. Retrieved Desember 2020, from https://www.ibm.com/topics/siem

- Kinyua, J., & Awuah, L. (2021). AI/ML in Security Orchestration, Automation and Response: Future Research. Intelligent Automation & Soft Computing, 28, 527-545. doi:10.32604/iasc.2021.016240
- Kinyua, J., & Awuah, L. (2021). AI/ML in Security Orchestration, Automation and Response: Future Research. Intelligent Automation & Soft Computing, 28, 527-545. doi:10.32604/iasc.2021.016240.
- Mohammad, S. M., & Lakshmisri, S. (2018). Security automation in Information technology. International Journal of Creative Research Thoughs (IJCRT), 6(2), 901-905. Retrieved from <u>https://papers.ssrn.com/sol3/papers.cfm?abstract\_id=3652597</u>.
- mythixy. (2017, Maret). Retrieved from https://netsec.id/honeypot/
- Neiva, C., Lawson, C., Bussa, T., & Sadowski, G. (2020, September 21). documents: 3990720. Retrieved from Gartner: <u>https://www.gartner.com/en/documents/3990720</u>
- Nilă, C., Apostol, I., & Patriciu, V. (2020). Machine learning approach to quick incident response. 2020 13th International Conference on Communications (COMM), 291-296. doi:10.1109/COMM48946.2020.9141989.
- Prasetya, N. I., Djanali, S., & Husni, M. (2014). Verifikasi Signature Pada Kolaborasi Sistem Deteksi Intrusi Jaringan Tersebar Dengan Honeypot. Jurnal Ilmiah Teknologi Informasi, 12(2), 70-82. Retrieved from https://sciub.ru/https://www.academia.edu/download/72329043/271.pdf
- Rahmatullah, D. K., Nasution, S. M., & Azmi, F. (2016). Implementation of Low Interaction Web Server Honeypot Using Cubieboard. The 2016 International Conference on Control, Electronics, Renewable Energy and Communications (ICCEREC, 127-131. doi:10.1109/ICCEREC.2016.7814970.
- Safa, N. S., & Solms, R. V. (2016). An information security knowledge sharing model in organizations. Computers in Human Behavior, 57, 442-451. doi:10.1016/j.chb.2015.12.037Purwanto, E. (2014, March 24). Keamanan Informasi. Retrieved from https://bpptik.kominfo.go.id/2014/03/24/404/keamanan-informasi/
- Szczepaniuk, E. K., Szczepaniuk, H., Rokicki, T., & Klepacki, B. (2019). Information security assessment in public administration. Computers & Security, 90, 1-11. Retrieved from <a href="https://www.sciencedirect.com/science/article/pii/S0167404819302469">https://www.sciencedirect.com/science/article/pii/S0167404819302469</a>
- VIELBERTH, M., & PERNUL, G. (2018). A Security Information and Event Management Pattern. 12th Latin American Conference on Pattern Languages of Programs (SugarLoafPLoP 2018), 1-12. doi:10.5283/epub.41139
- Yusuf, M. A., Wahono, B.Eng., M.Kom, M. M., Amanda, S. M., Putra, S. M., Williams, Ratna Dewi, S. M., . . . S.Tr.TP., J. (2018). Laporan Tahun 2018 Honeynet Project BSSN. Jakarta: Direktorat Deteksi Ancaman BSSN. Retrieved 2020, from https://bssn.go.id/laporan-tahunan-honeynet-project-bssn-ihp-2018/
- Yusuf, M.T., A., Amanda, S.ST., M.M.Han., C. D., Putra, S.ST., M.M., I. A., Ratna Dewi, S.ST., M. A., Kartika Rachman, S.ST.TP., P. P., Yugitama, S.S.T., R., . . . Wahono, B.Eng., M.Kom., M. M. (2019). Laporan Tahunan Honeynet Project 2019 BSSN. Badan Siber dan Sandi negara, Direktorat Deteksi Ancaman BSSN. Jakarta Selatan: Badan Siber dan Sandi negara. Retrieved Desember 2020, from https://cloud.bssn.go.id/s/wz4ZYiYnWjRE6cb#pdfviewer